DC-T6 Diagnostic Ultrasound System

The materials and information provided via this brochure are distributed internationally, but not all the products or services found on this brochure are necessarily available in your country or area. Please contact local office or agents to make sure of the availability of the relevant products or services.

Brazil

Address: Rua Joaquim Floriano, 488, floor Intermediário - cj 02, Itaim Bibi, São Paulo - SP, CEP 04534-002, Brazil Tel: (55-11) 3078-8026

Canada Address: 4250 Kingsway, Suite 206, Burnaby, BC, Canada V5H 4T7 Tel: (1-604) 451-1199

Egypt Address :24th floor,34 EL-Obour Buildings, Salah Salem Street, Helioplis, Cairo, Egypt Tel: (20-2) 2260-9728

France Address: Europarc Créteil Cedex 123, Chemin des Bassins 94000 Créteil France Tel: (33-1) 4513-9145

Germany Address: Zwischen den Bächen 4, 64625 Bensheim Tel: (49-6251) 17524-0

India Address: Unit No. 401/402, NDM-1, Netaji Subhash PlaceWazirpur

Indonesia Address: Menara Dea 1, Suite 301, Kav E4 No.3/1, Mega Kuningan, Jakarta Selatan 12950, Indonesia Tel: (62-21) 576-2650

Italy Address: Via Girardo Patecchio, 4 - 20141 Milano, Italy Tel: (39-02) 57402-4444

Mexico Address: Insurgentes Sur # 1787 Piso 2, Col. Guadalupe Inn, Mexico D.F. 01020 Tel: (52-55) 5661-9450

Netherlands Address: Saturnusstraat 17, 2132HB Hoofddorp, The Netherlands Tel: (31-23) 574-9656

Russia Address: Kondratyuka Str. 3 129515, Moscow Tel: (7-499) 553-6036

Spain Address Avenida Manoteras 38, Bloque B, Bajo B008. Madrid 28050, Spain Tel: (34-91)392-3754

Turkey Address: General Ali R za Gürcan Cad. Metropol Center No:31 A Blok K.13 D.52 Merter/Istanbul, Turkey Tel: (90-212) 482-0877

UK Address: 3 Percy Road, St. John's Park, Huntingdon, Cambs, Pe29 6SZ, United Kingdom Tel: (44-1480) 416-840

USA Address: 800 MacArthur Blvd., Mahwah, NJ 07430-0619, USA Tel: (1-800) 288 2121, (1-201) 995-8000



🔕 Subsidiary 🛛 💿 R&D Center



DC-T6 Diagnostic Ultrasound System

mindray

Mindray is listed on the NYSE under the symbol"MR" Mindray Building, Keji 12th Road South, High-tech Industrial Park, Nanshan, Shenzhen 518057, P.R. China Tel: +86 755 8188 8998 Fax: +86 755 26582680 E-mail: intl-market@mindray.com Website: www.mindray.com

DISTRIBUTOR:



MINDRAY is a trademark of Shenzhen Mindray Bio-Medical Electronics Co.,Ltd. Specifications subject to changes without prior notice. © 2010-2012 Shenzhen Mindray Bio-Medical Electronics Co., Ltd. All rights reserved. P M E NG - DC - 16 - 210285 x & 20120301





DC-T6 Diagnostic Ultrasound System

Switch and Scan



Mindray's new ultrasound system DC-T6 brings the performance and diversity you need in today's medical environment at the palm of your hand.

New innovative and clinical relevant features paired with uncompromised image quality do support your daily imaging at a wide range of applications from general abdominal scanning, specialized OB/GYN examinations, to advanced cardiovascular diagnostics.

We have developed the DC-T6 system with you in mind, thus we are providing a feature rich and truly ergonomic ultrasound system.

Advanced capabilities in a mobile package

The DC-T6 system offers a suite of clinical useful technologies to improve your diagnostic confidence at every patient scanned.

- 3T Transducer Technology
- Octal Beam Formation
- Phase shift THI
- iClear™: Speckle suppression imaging
- iBeam [™]: Spatial compounding imaging
- iScape[™] View: Real-time panoramic imaging
- Auto IMT
- iNeedle™: Needle Visualization Enhancement
- 4D imaging
- iPage: Multi-slice imaging display
- Stress echo
- TDI with quantitative analysis
- Free Xros™ M Mode: Anatomic M mode
- Free Xros CM[™] : Curved anatomic M mode

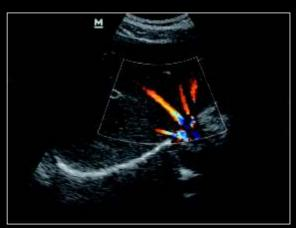




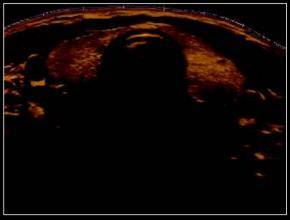
Surface rendering of 30 week fetal face



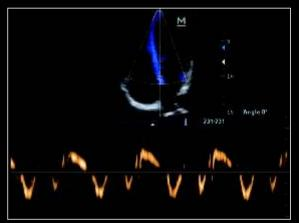
Kidney perfusion, phase shift THI



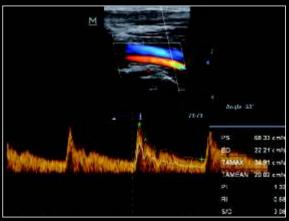
Liver, iClear[™] function



Panoramic imaging of thyroid



Tissue Velocity Doppler imaging



Carotid artery, spectrum auto calculation

Agile assistant at your fingertips

The DC-T6 system is at your service whenever you need it. During bed site scan or mobile use it will support you uninterrupted scanning in battery mode.

- With compact size and light weight, DC-T6 moves with ease, saving room space and providing crystal images from one patient to another
- The operation panel is designed with your comfort in mind, offering easy workflow and excellent tactical response
- iPower: intelligent power solution provides stable power supply and up to nearly 2 hours of uninterruptible scanning on battery

Adaptive high-quality transducers

Our wide range of broad band, high density transducers adapt to different patient conditions and offer you the flexibility to cover the applications you look for, now and tomorrow.

Seamless data transfer solution

Plug and play. Offers you wireless LAN option to connect to your local network wherever you are. Transfer images or patient data, with ease and convenience.

- 320G hard disk
- USB ports
- Complete DICOM 3.0 solution
- iRoam: 802.11b/g wireless data transfer solution
- Direct Network storage: budget friendly network method

